Vision for Success Goals

Grossmont College's Vision for Success

California Chancellor's **Vision for Success**



+20%

+10%

+15%

CCC students annually who +20% acquire associate degrees, credentials, certificates, or specific skill sets to prepare for in-demand job.

+35%

CCC students transferring annually to a UC or CSU.

Exiting CTE students employed in field of study (from most recent statewide average of 60% to 69%— +9% the average among the quintile of colleges showing strongest performance on this measure).

Grossmont College's Vision for Success

California's Chancellor's Vision for Success



Decrease average number of units (from **90 to 86** units) by students earning an associate's degree in non-health science majors.

Average Number of Units



Decrease average number of units accumulated by CCC students (from **87 to 79**— the average among the quintile of colleges showing strongest performance on this measure).



Grossmont College's **Baseline** (2016-2017)

Grossmont College's Most Recent (2018-2019)



AA or AS Degree	1,098
Certificates	1,023
Degree for Transfer	604

+20%

AA or AS Degree 1,273 (+15%)
Certificates 1,235 (+20%)
Degree for Transfer 791 (+30%)



+10%

UC/ CSU Transfer 1,273 (+6%)

Total Units Completed 95

-4.5%

Total Units Completed 93 (-2.1%)

CTE Employment 75%

+15%

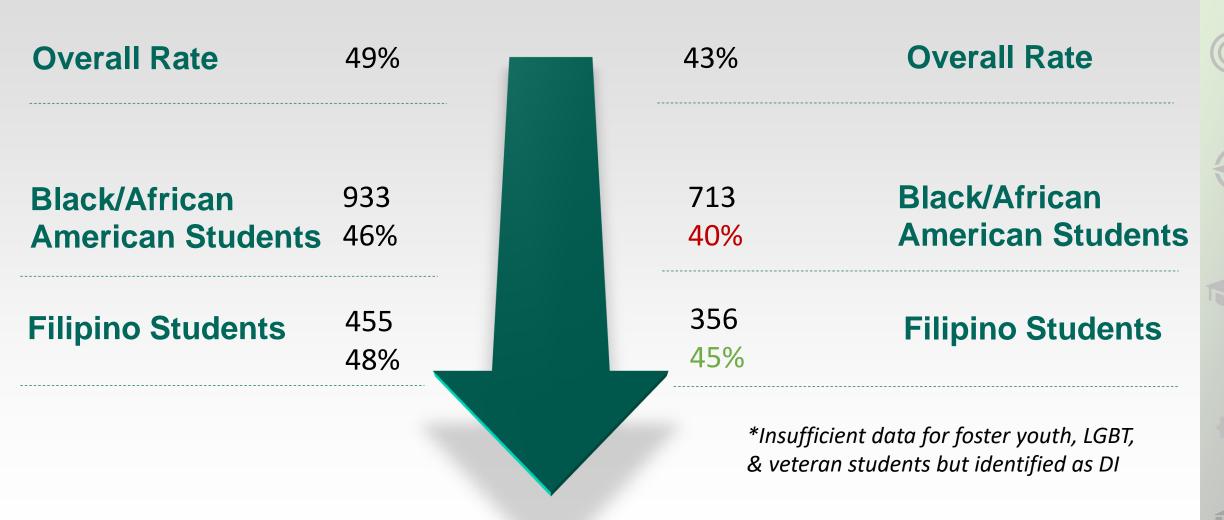
CTE Employment 60%-69%



Grossmont College Baseline: Access (2016-2017)

Grossmont College Most Recent: Access (2018-2019)







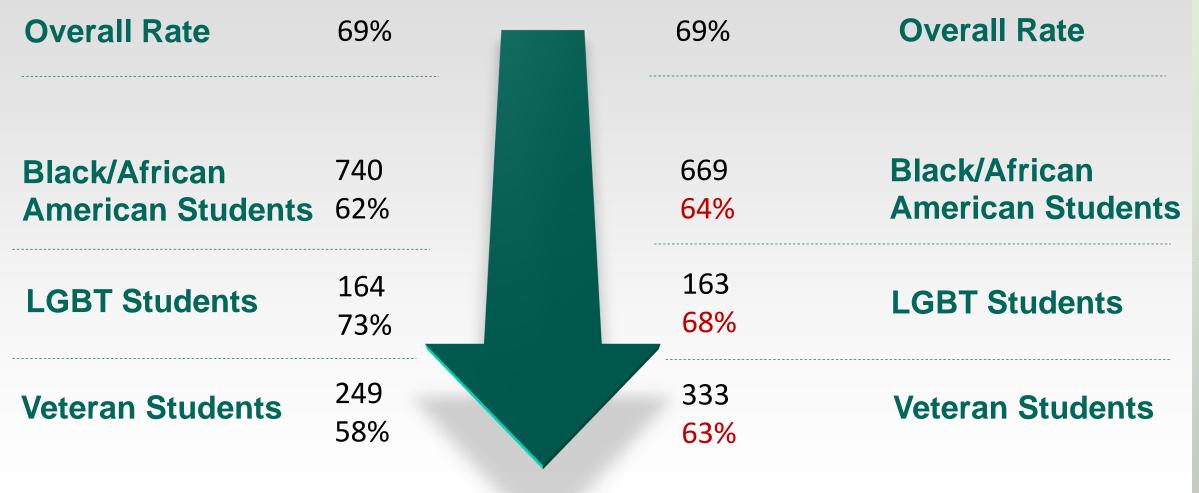
Data Source: <u>Student</u>

Grossmont College (2016-2017) **Baseline: Persistence**

Grossmont College (2018-2019)







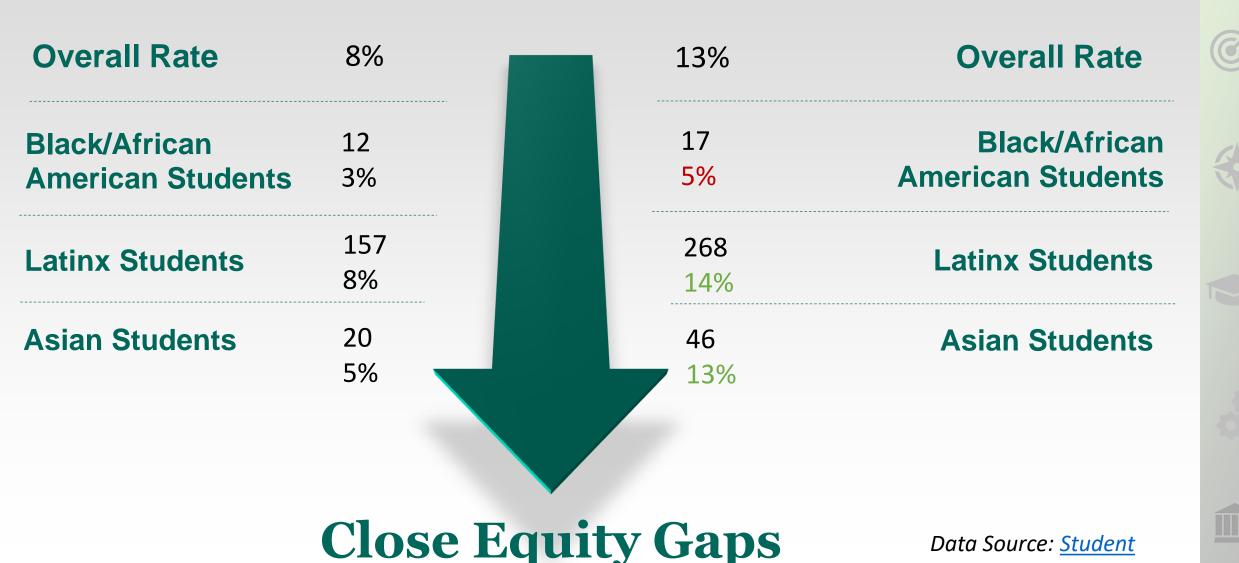
Close Equity Gaps

Data Source: Student

Grossmont College (2016-2017) Grossmont College (2018-2019)

Baseline: Math & English Most Recent: Math & English





Grossmont College (2016-2017) Grossmont College (2018-2019)

Baseline: Math & English Most Recent: Math & English



