WELCOME TO THE FACILITIES COMMITTEE

NOTE:

The following slides are not approved technical documents.

Reference only.

WELCOME TO THE FACILITIES COMMITTEE

How to connect

- For maintenance, grounds, custodial and operation needs
 - Colleen Parsons, Ryan Althaus, Bill Roessner, Joel Lopez
 - Grossmont.Maint.and.Ops@gcccd.edu

PARKING GCCCD.EDU/PUBLIC-SAFETY/

- 1. Introductions Randy
- 2. Agenda Additions/Deletions Randy
- 3. Approve Meeting Minutes Randy
- 4. 5-Minute Public Comment Randy
- 5. FC Member Changes Randy
- 6. FC AUP & FPRs Loren
- 7. Construction Update Loren

- 1. Introductions Randy
- 2. Agenda Additions/Deletions Randy
- 3. Approve Meeting Minutes Randy
- 4. 5-Minute Public Comment Randy
- 5. FC Member Changes Randy
- 6. FC AUP & FPRs Loren
- 7. Construction Update Loren

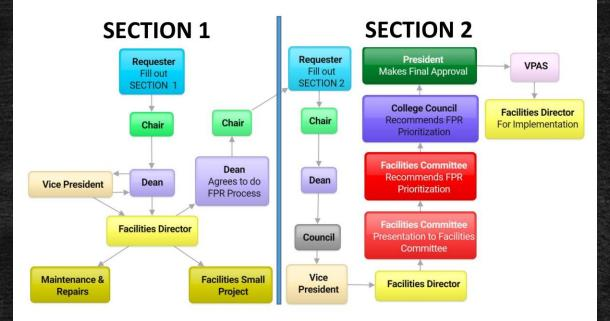
- Introductions Randy
- 2. Agenda Additions/Deletions Randy
- 3. Approve Meeting Minutes Randy
- 4. 5-Minute Public Comment Randy
- 5. FC Member Changes Randy
- 6. FC AUP & FPRs Loren
- 7. Construction Update Loren

- 1. Introductions Randy
- 2. Agenda Additions/Deletions Randy
- 3. Approve Meeting Minutes Randy
- 4. 5-Minute Public Comment Randy
- 5. FC Member Changes Randy
- 6. FC AUP & FPRs Loren
- 7. Construction Update Loren

- 1. Introductions Randy
- 2. Agenda Additions/Deletions Randy
- 3. Approve Meeting Minutes Randy
- 4. 5-Minute Public Comment Randy
- 5. FC Member Changes Randy
- 6. FC AUP & FPRs Loren
- 7. Construction Update Loren

- 1. Introductions Randy
- 2. Agenda Additions/Deletions Randy
- 3. Approve Meeting Minutes Randy
- 4. 5-Minute Public Comment Randy
- 5. FC Member Changes Randy
- 6. FC AUP & FPRs Loren
- 7. Construction Update Loren

(FPR) Facilities Project Request - FLOWCHART



STEP 1 Fill out <u>SECTION 1</u> Facilities Project Request (FPR) form. SECTION 1 is a prerequisite to starting the FPR process that goes through the Facilities Committee. Follow the flowchart for approvals and signatures.

STEP 2 Fill out <u>SECTION 2</u> Facilities Project Request (FPR) form after SECTION 1 signatures are completed. <u>NOTE:</u> The scope of work may have changed from SECTION 1. Follow the flowchart for approvals and signatures.

STEP 3 The Facilities Committee may ask for a brief presentation/Q&A.

FPR TIMELINE FOR 2019

- Mar 15 Facilities Director sends out FPR form to the campus
- April 3 Requester turns in SECTION 1 to their Chair/Supervisor
- **April 12** Dean turns in **SECTION 1** to Facilities Director with signatures from Chair/Supervisor, Dean/Director, and VP
- May 24 Vice President turns in SECTION 2 to Facilities Director (If Approved) with signatures from Chair/Supervisor, Dean/Director, and VP along with the Council (AAC, ASC, SSC) review date June, July & August No Facilities Committee meeting -
- Aug 19 Facilities Director sends out FPR reports and scorecards to the Facilities Committee
- Sept 4 First Facilities Committee meeting after summer and the start of the FPR prioritization
- Nov 6 Facilities Committee recommends FPR prioritization to College Council
- Nov College Council recommends to President

FPR 2021-01 Biology Cabinets

History for the needed cabinets

- Three chemical hoods were removed
- A temporary countertop was installed
- A new chemical countertop is underway for installation





FPR 2021-01 Biology Cabinets

<u>History for the</u> <u>needed cabinets</u>

The FPR is
requesting new
lower cabinets
and upper
cabinets similar to
the other side of
the lab



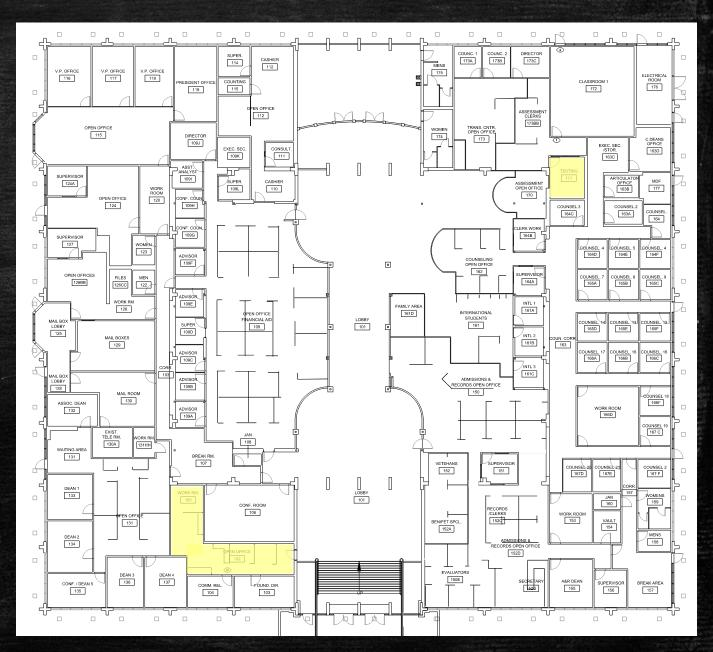
FPR 2021-02 Biology Cabinets





FPR 2021-03 Title V Relocation

Currently in Bldg 10



FPR 2021-04 Chemistry

For the most part the items listed in this FPR should not go through the FPR process but should be sent to FMO using the email <u>Grossmont.Maint.andOPS@gcccd.edu</u>. However, this is a good opportunity to discuss how these are resolved.

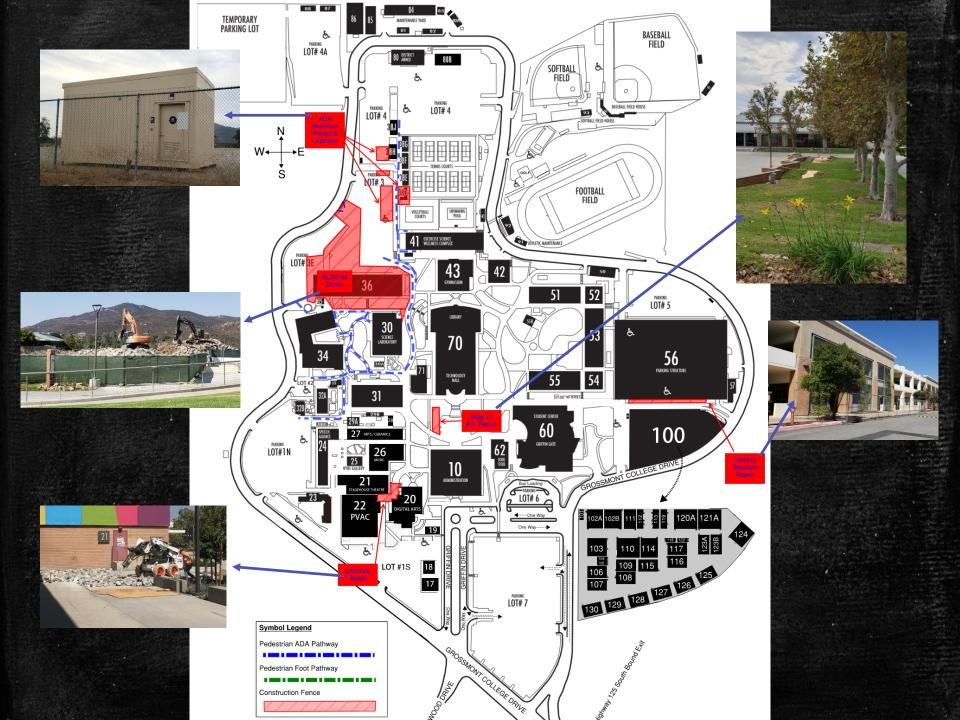
Terms used for this discussion:

- Run To Failure = Fix when broken
- PM (Preventative Maintenance) = Maintain before broken
- Predictive Maintenance = Predict when item will break

FPR 2021-04 Chemistry

- 1. Cleaning drains
- 2. Touch up painting in hallways and labs
- 3. Adjust doors to close properly
- 4. Chemical hoods need to be tuned and cleaned
 - 1. Dust bunnies
 - 2.Remove rust
 - 3. Repaint sashes

- 1. Introductions Randy
- 2. Agenda Additions/Deletions Randy
- 3. Approve Meeting Minutes Randy
- 4. 5-Minute Public Comment Randy
- 5. FC Member Changes Randy
- 6. FC AUP & FPRs Loren
- 7. Construction Update Loren



Demo Completed Oct 2022



New Construction Starts Dec 2020





ADA Specialty Restroom Building 38c







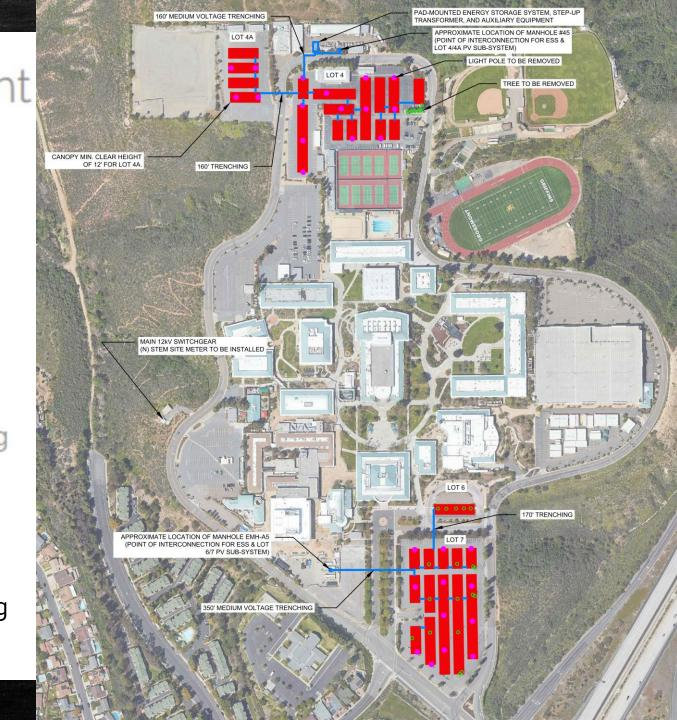
System Metrics:

- Size: 3,659
- Energy Offset: 80%

Design

- DSA PC Designs
- POCC: 12KV Loops
- 100% Double Bay
- Title 24 LED Lighting
- Shade/Security
- 12' minimum clearance
- Painted Canopies

Electric Vehicle Charging
Stations Lot 7



Draft Construction Timeline

- Bldg 36 demolished = End Oct 2020
- Bldg 36 new construction= Dec 2020 Sept 2022
- New Specialty ADA restroom = Oct Dec 2020
- Bldg 10 CHW Replacement = July 2021
- Bldg 51 & 55 Renovations = Design task force thru 4/1/21, Out to bid 4/1/21, Construction start = Aug 2022
- Solar = Survey in progress
- Bldg 21, 24,27, & 41 Boiler Repair = In Assessment
- Bldg 42 Fix lower gym floor and ceiling On Hold
- Padre Dam Water Meeter Replacement Dec-Jan 2021
- Master Pump
- Fire Hydrant Replacement = On Hold
- Fire Sprinkler and emergency lights = On hold
- Water Heater Replacement = On hold
- Main Chiller Plant Issues = In Progress
- BLdg 500 HVAC = On Hold



WELCOME TO THE FACILITIES COMMITTEE

How to connect

- For maintenance, grounds, custodial and operation needs
 - Colleen Parsons, Ryan Althaus, Bill Roessner, Joel Lopez
 - Grossmont.Maint.and.Ops@gcccd.edu

PARKING GCCCD.EDU/PUBLIC-SAFETY/